

Product Family Information Specification Search Search Help



Representative photograph, actual product appearance may vary.

- Dimensions
- Circuit Block Diagram
- Application Interface
- Application Drawing
- Installation
 Instructions
- Specifications

Click here for a print friendly version of this datasheet.

SR16C-J6

SR16 Series Cost Effective Digital Vane Sensor; Hall-effect technology; twin tower configuration; sinking output; 3.8 to 30 Vdc supply voltage

Features

- Compact, robust packages
- Mechanically interchangeable with our standard optical style sensors
- Operated by a "Ferrous Vane" interrupter for pulse counting or position sensing
- Current sinking (Open Collector) output
- 3.8 Vdc to 30 Vdc power supply
- Medium level magnetic switching to reduce stray field interference
- Internally sealed packages for moderate environment applications
- No mechanical contacts; eliminates product wear
- Noncontact position sensing

Description

The SR16 Series Hall effect vane sensors are designed for position and speed sensing and are available in three termination variations. The cost effective SR16 Series sensors are tailored for fitness and information technology applications. They are well suited for use in moderate electrical, chemical, and mechanical environments.

The SR16 Series sensors contain an internal magnet and Hall effect sensor mounted in a twin tower configuration. In application, a customer supplied ferrous target passes between the tower gap, interrupts the magnetic field, and switches the digital state of the sensor.

These robust solid state Hall effect sensors are housed in an environmentally sealed plastic package. The Hall effect sensors provide highly accurate and repeatable performance in environments in which dirt, dust, or stray IR light might affect the performance of optical solutions. The sensor package is constructed of rugged polyphthalamide material and is mechanically interchangeable with our standard optical sensors.

Product Specifications			
Product Type	Competitively Priced Hall Digital Vane Sensor		
Package Style	Dual Tower wire exit		
Supply Voltage	3.8 Vdc to 30.0 Vdc		
Output Type	Sink		
Termination Type	26-gauge 7-strand lead wire		
Operating Temperature Range	-20 °C to 85 °C [-4 °F to 185 °F]		
Output Voltage	0.4 Vdc max.		
Vibration	10 g/10 Hz to 500 Hz		
Humidity	95 %RH/40 °C 100 h		
Vane and Geartooth Target Material	Low Carbon Steel, High Permeability, Low Residual Induction		

Sealing	Sealed SS4 package	
Availability	Global	
Comment	For minimum tooth measurement, reference recommended target on drawing.	
Supply Current (max. @ 25 °C)	10 mA	
Output Current (max.)	40 mA	
Vane Thickness	1,14 mm [0.045 in]	
Minimum Tooth Depth	6,35 mm [0.250 in]	
Series Name	SR16 Series	

Due to regional agency approval requirements, some products may not be available in your area. Please contact your regional Honeywell office regarding your product of choice.

Solid State Sensors

SR16/17 Hall Effect Vane Sensors

SR 16/17 Series

FEATURES

- Compact, robust packages
- Mechanically interchangeable with our standard optical style sensors
- Operated by a "Ferrous Vane" interrupter for pulse counting or position sensing
- Current sinking (Open Collector) output
- 3.8 to 30 VDC power supply
- Medium level magnetic switching to reduce stray field interference
- Internally sealed packages for moderate environment applications
- No mechanical contacts; eliminates product wear
- Noncontact position sensing

AWARNING PERSONAL INJURY

 DO NOT USE these products as safety or emergency stop devices, or in any other application where failure of the product could result in personal injury.

Failure to comply with these instructions could result in death or serious injury.



The SR16/17 Series Hall effect vane sensors, designed for position and speed sensing, offer side mount packages and three termination variations. The cost effective SR16/17 Series sensors are tailored for fitness and information technology applications. They are well suited for use in moderate electrical, chemical, and mechanical environments.

The SR16/17 Series sensors contain an internal magnet and Hall effect sensor mounted in a twin tower configuration. In application, a customer supplied ferrous target passes between the tower gap, interrupts the magnetic field, and switches the digital state of the sensor.

These robust solid state Hall effect sensors are housed in an environmentally sealed plastic package. The Hall effect sensors provide highly accurate and repeatable performance in environments in which dirt, dust, or stray IR light might affect the performance of optical solutions. The sensor package is constructed of rugged polyphthalamide and polycarbonate material and is mechanically interchangeable with our standard optical sensors.

AWARNING

MISUSE OF DOCUMENTATION

- The information presented in this product sheet is for reference only.
 Do not use this document as product installation information.
- Complete installation, operation, and maintenance information is provided in the instructions supplied with each product.

Failure to comply with these instructions could result in death or serious injury.

SR16/17 Hall Effect Vane Sensors

ELECTRICAL CHARACTERISTICS -20°C TO 85 °C, 3.8 TO 30 VDC

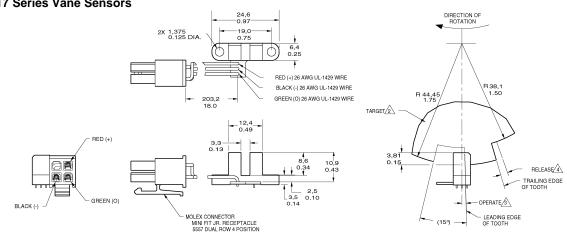
	Min.	Max.	Remarks
Supply voltage		3.8 to 30	VDC
Current consumption	_	9	mA (off) 10 mA (on)
Output voltage (operated)	_	0.40 V	Sinking 20 mA max.
Sink current (operated)	_	20	mA
Output leakage current (released)	_	10 μΑ	V _{OUT} = 30 VDC, V _{CC} = 24 VDC
Output switching time			
Rise, 10 to 90%	_	1.5 μs	V_{CC} = 12 V, R_L = 1.6 K Ω , C_L = 20 pF
Fall, 90 to 10%	_	1.5 μs	$V_{CC} = 12 \text{ V}, R_L = 1.6 \text{ K}\Omega, C_L = 20 \text{ pF}$
Operating Temperature	-20°C to +85°C (-4°F to +185°F)		

MECHANICAL CHARACTERISTICS

Operating Range 12 VDC @ 25°C				
	Operate	Release		
	1.5° ± 2.0°	$3.0^{\circ} \pm 2.5^{\circ}$		
CONDITIONS				
Target engagement distance 0.150 in to 0.300 in				
RPMs 0 to 5000				
Slot depth 0.250 in min.				

BLOCK CIRCUIT WIRING DIAGRAM SPEED SENSING INTERFACE Vs (+) Vcc +5 Vcc High TRIGGER CIRCUIT AND OUTPUT Impedance Ground Black (-) HALL SENSOR (O) N. H. Input 10 K Ohm Vcc Red (+) AMPLIFIER 100 Ohm GROUND (-) Input Green(O) 100 Ohm 100 pF Capacitor

MOUNTING DIMENSIONS (for reference only) mm/in SR16/17 Series Vane Sensors



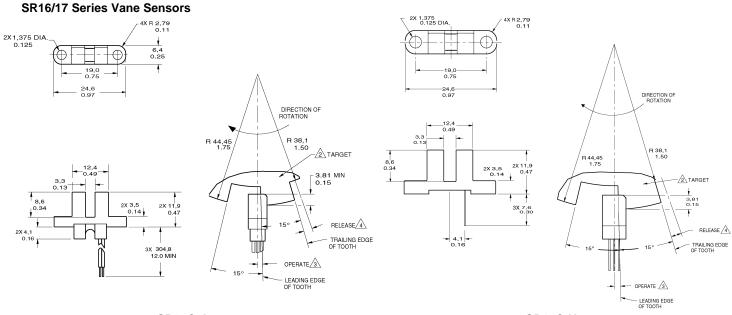
SR16C-J4

Solid State Sensors

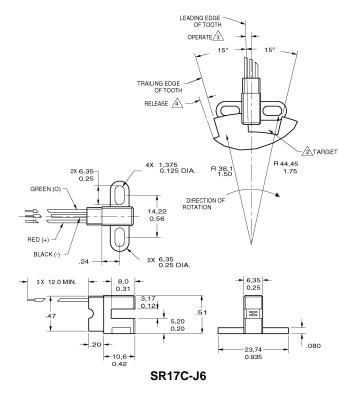
SR16/17 Hall Effect Vane Sensors

SR16/17 Series

MOUNTING DIMENSIONS (for reference only) mm/in



SR16C-J6 SR16C-N



Notes:

- $Mounting \ specification: non-ferrous \ \#4 \ machine \ head \ screws \ with \ .25 \ OD \ washers \ torqued \ to \ 3-5 \ in-lbs.$
- Suggested target configuration, material: .045 low carbon steel, high permeability, low residual induction.
- Operate (degrees) is the angular distance from the leading edge of the tooth to the centerline of the sensor.
- 4. Release (degrees) is the angular distance from the trailing edge of the tooth to the centerline of the sensor.
- Operating specification is based on target shown.

Solid State Sensors

SR16/17 Hall Effect Vane Sensors

SR16/17 Series

WARRANTY/REMEDY

Honeywell warrants goods of its manufacture as being free of defective materials and faulty workmanship. Contact your local sales office for warranty information. If warranted goods are returned to Honeywell during the period of coverage, Honeywell will repair or replace without charge those items it finds defective. The foregoing is Buyer's sole remedy and is in lieu of all other warranties, expressed or implied, including those of merchantability and fitness for a particular purpose.

Specifications may change without notice. The information we supply is believed to be accurate and reliable as of this printing. However, we assume no responsibility for its use.

While we provide application assistance personally, through our literature and the Honeywell web site, it is up to the customer to determine the suitability of the product in the application.

For application assistance, current specifications, or name of the nearest Authorized Distributor, contact a nearby sales office. Or call: 1-800-537-6945 USA 1-800-737-3360 Canada 1-815-235-6847 International FAX 1-815-235-6545 USA INTERNET

www.honeywell.com/sensing

info.sc@honeywell.com

Honeywell

Sensing and Control

Honeywell 11 West Spring Street Freeport, Illinois 61032



